

Spelling focus- 'que' and 'sc' words.

The 'k' sound can be spelt 'que' (French in origin) and the 's' sound can be spelt 'sc' (mostly Latin in origin).

scenic

antique

unique

mosque

grotesque

science

scientific

disciplined

fascinated

descend

Look up the meaning of any words that are unfamiliar to you.

Practise the spellings in your own sentences.

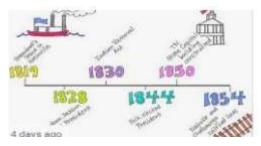
Can you remember them without looking?

Can you make up any spelling games to help you learn them?

History-Viking Timeline

Look at the second page of this homework mat. Follow the instructions on how to make your very own Viking Timeline.





Watch the video on the Viking invasion of England.

https://www.youtube.com/watch?v=VLLYzSMB5RA

Year 6

Home learning mat:
Practice spellings everyday
Read for 20 mins daily
Choose any other activities you would like to do

Science

What Would a Journey Through Your Body Be Like?

We only have one body and it is very precious! We must take good care of it. One of the most important ways we can do to help keep our bodies functioning properly is through the food we eat and the drinks we drink.

Your task is to keep a FOOD AND DRINK DIARY for a <u>week.</u> It is up to you how you set it out and record it, but make sure you write down EVERYTHING you eat and drink, including the snacks!

What do you notice about your food intake?

Is there anything you eat/drink MORE of? LESS of? Why?

Challenge: What else must we do to keep our bodies healthy and

functioning properly?

Literacy

Watch the book trailer for 'Tom Trueheart and the land of dark stories'

https://vimeo.com/1409772



Can you write a short story retelling an adventure that Tom Trueheart might go on.


Remember he is only the size of a thumb!

What problems do you think he might encounter?

What mythical monster could he come across?

If you enjoyed the book trailer, maybe think about reading the book!

Viking Timeline
























- 1) Print and cut out these timeline cards. If you don't have a printer, get some paper and make your own cards by copying these.
- 2) Find a piece of string, wool or ribbon to attach your timeline cards to, using pegs, paper clips or anything else you can find!
- 3) Alternatively, use a long piece of paper to draw a timeline and glue them on.
- 4) Order the cards chronologically (in order of time), by looking the years and attach to the timeline.

Challenge – do some research on key events during the Viking rule. Can you place them in between your cards on your timeline?